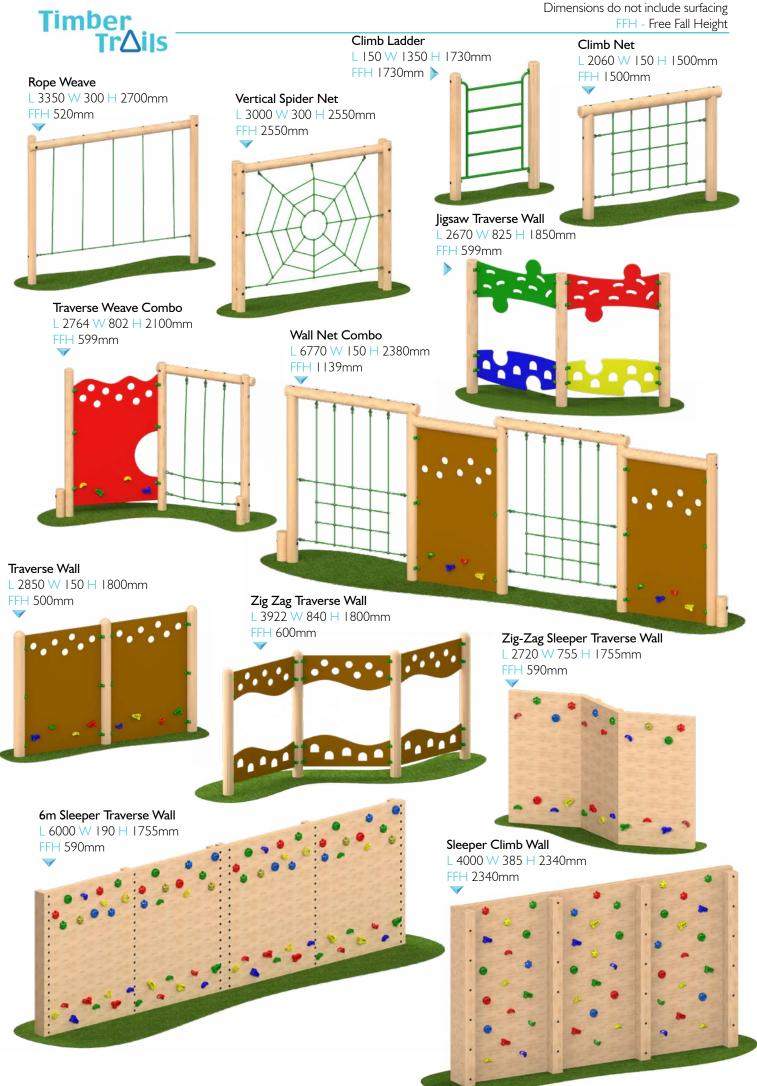


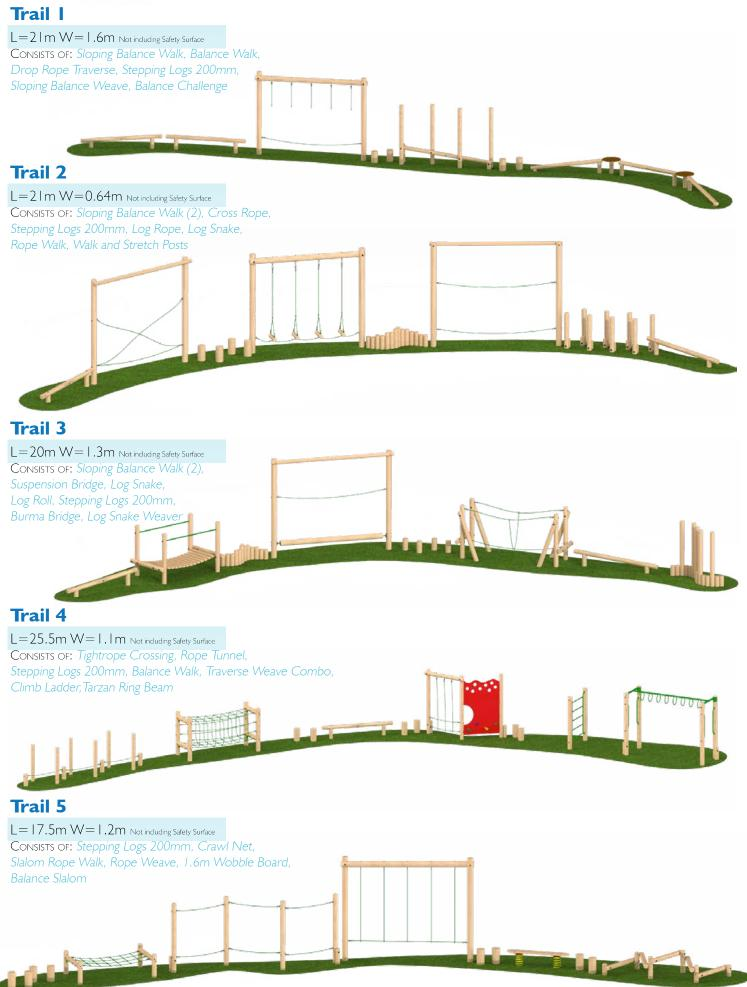
# Timber, 1.2m Embankment Ramp **Underground Tunnel** L 2200 W 1325 H 1200mm Rope Walk L 1925 W 1450 H 1200mm FFH 275mm L 3350 W 250 H 2700mm FFH 200mm FFH is assuming the ramp is FFH 460mm situated on a bank with no Recommended angle for embankment is 30 degrees Mound not included. Cross Rope Log Roll L 3350 W 250 H 2700mm **Drop Rope Traverse** L 3350 W 250 H 2700mm FFH 1000mm L 3350 W 300 H 2500mm FFH 462mm FFH 521mm Log Rope Log Roll with Drop Ropes L 3000 W 450 H 2575mm Tarzan Traverse L 3350 W 225 H 2500mm FFH 436mm L 3350 W 300 H 2700mm FFH 462mm FFH 520mm Monkey Bar Log Tarzan Ring Beam Monkey Bars L 3450 W 720 H 2085mm L 2862 W III0 H 1850mm L 3162 W 1110 H 2050mm **FFH 1975mm** FFH 1850mm FFH 1750mm

# Dimensions do not include surfacing Timber Tr∆ils FFH - Free Fall Height Log Climber High Log Climber Low L 2093 W 1849 H 2000mm Timber Gate Climber L 1692 W 1849 H 1500mm L 1900 W 312 H 1900mm FFH 2000mm FFH 1500mm FFH 1900mm A Frame Mini High Boulder Climber L 1800 W 1465 H 1000mm L 2801 W 1974 H 2000mm FFH 1000mm Low Boulder Climber FFH 2000mm L 1525 W 1595 H 1500mm FFH 1500mm A-Frame High L 2093 W 1974 H 2000mm FFH 2000mm A-Frame Low L 1974 W 1600 H 1500mm A-Frame Low with Nets **FFH 1500mm** L 1516 W 2110 H 1500mm FFH 1500mm Mini Twist Net 2632 W 1100 H 1500mm FFH 1500mm > A-Frame High with Nets L 2093 W 2110 H 2000mm FFH 2000mm Twist Net L 3150 W 2295 H 1900mm FFH 1900mm STEEL FEET Galvanised steel feet can be fitted on most

trail items for a small additional charge! Steel feet offer an alternative to in ground timbers and can be used in both wet pour surfacing and extended for loose fill bark.









#### Trail 6

L=24m W=1.6m Not including Safety Surface
Consists of: Balance Challenge, Log Rope,
Stepping Logs 200mm, Double Sloping Balance
Weave, Drop Rope Traverse, Balance Slalom

### **Trail 7**




### **Trail 8**

L=13.75m W=0.6m Not including Safety Surface Consists of: Balance Walk (2), Rope Walk, Log Rope, Cross Rope

### **Trail 9**

L=9m W=0.8m Not including Safety Surface
Consists of: Slalom Rope Walk, Log Snake,
Jigsaw Traverse Wall



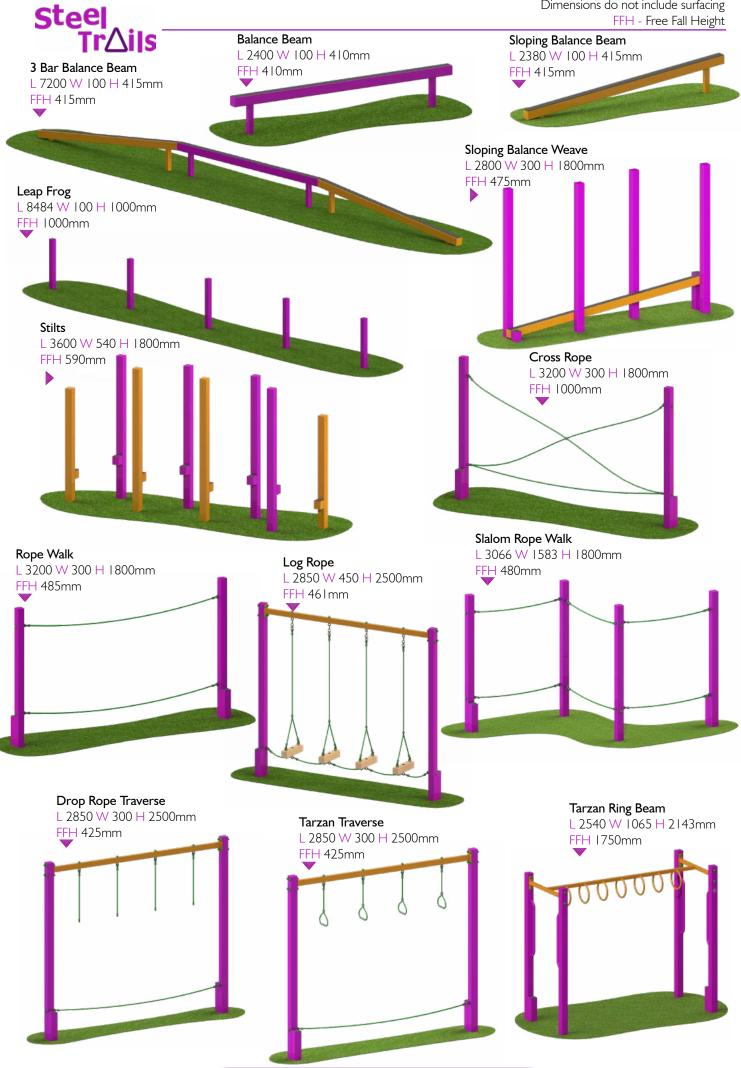
#### Trail 10





## STEEL FEET

Galvanised steel feet can be fitted for a small additional charge! Steel feet offer an alternative to in ground timbers and can be used in both wet pour surfacing and extended for loose fill bark.



Different paint options available, more information available upon request

